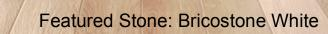
THE EASIEST WAY TO DECORATE YOUR HOME

SELF-ADHESIVE DECORATIVE STACKED STONE FOR INTERIOR SPACES



SUITABLE FOR ALMOST ANY INTERIOR DESIGN JOB



APPLY DIRECTLY TO DRYWALL




EASY AND QUICK TO INSTALL WITH THE SELF-ADHESIVE STRIPS

INSTALLATION STEPS



STEP ONE: Using a level, draw lines to insure the stacked stone panels will be installed properly.



STEP TWO: Simply peel off the protection from the tape.




STEP THREE: Set the panel in place by firmly pressing for 5 seconds to allow for proper adhesion.

Note: Stacked stone panels can be easily cut using a hand saw to ensure a perfect fit.

DISCOVER OUR RANGE OF TEXTURES AND COLORS





Gao Ice

Gao Old Stone

Gao Grey

Armoria Grey